

















Five Key Deliverables

- Renovation of the Asphalt Lab
- Update and Purchase of New Equipment
- Maintain and Expand the Asphalt Curriculum
- Support Heavy/Civil Focused Initiatives
- Student Recruitment and Support





Photo caption: Seated, left to right, Paul Goodrum – CSU CM Department Head; Ryan Yoch – President, CAPA; Standing, left to right, Tom Peterson – CAPA; Kim Wenger – CSU College of Health and Human Sciences; Jeff Keller – BAPA Board of Directors.

CAPA – CSU Construction Management "Legacy Partnership"25 Year Agreement for Asphalt Lab Naming Rights

9









2024 Colorado Asphalt Pavement Materials Usage

PROJECTION, January, 2024

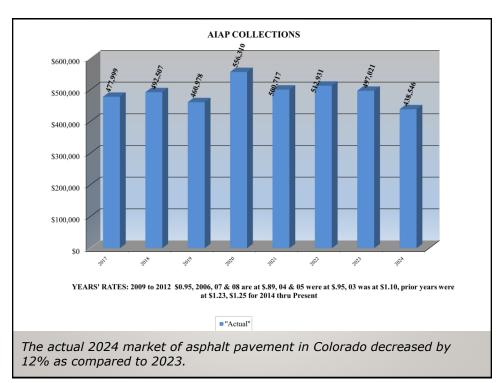
Construction Type	% Market	Volume of Work Change
City/County:	40%	estimated 10% increase in volume
State DOT:	17%	estimated 4% increase in volume
Commercial:	1/3 of 33%	estimated no change in volume
Residential:	2/3 of 33%	estimated 6% increase in volume
Other:	10%	estimated no change in volume

(12 M tons - 2008; 7.0 M tons in 2015; 7.5 M tons in 2016; 8.8 M tons in 2018; 8.7 M tons in 2019; 9.9 M tons in 2020; 8.9 M tons in 2021; 9.25 M tons in 2022, 9.0 M tons in 2023)

2024 Asphalt Quantity Projection - 9.2 Million tons

This represents an estimated **2% increase** in overall market for asphalt materials as compared to 2023.







Colorado Asphalt Market - 2024

\$438,546/\$1.25 per liquid ton = 397,617 tons of AC

350,837 tons of virgin AC / 0.048 AC in ton of HMA =

7.3 M tons of HMA

7,300,000 tons + 700,000 tons =

8.0 M tons of HMA

- Assume 15% RAP in all mixes, 4.8% virgin AC content per ton of HMA
- Assume non-member/non-reporting market total 700,000 tons

17

2024 Colorado Asphalt Materials Usage ACTUAL


Construction Type	% Market	Volume of Estimated Tonnage
City/County:	40%	10% decrease in estimated tonnage
State DOT:	16%	11% decrease (1.5 M decrease to 1.3 M)
Commercial	1/3 of 34%	10 % decrease
Residential:	2/3 of 34%	15 % decrease
Other:	10%	0% change
	100%	•

(12 M tons – 2008; 7.0 M tons in 2015; 7.5 M tons in 2016; 8.0 M tons in 2017; 8.8 M tons in 2018; 8.7 M tons in 2019; 9.9 M tons in 2020; 8.9 M tons in 2021, 9.25 M tons in 2022, 9.0 tons in 2023, 8.0 tons in 2024)

2024 Asphalt Quantity Actual – 8.0 Million tons

(12.0% decrease over 2023)

<u>Year</u>	Tonnage	Change from Prior Year
2015	7.0 M	
2016	7.5 M	+ 500,000 tons
2017	8.0 M	+ 500,000 tons
2018	8.8 M	+ 800,000 tons
2019	8.7 M	- 100,000 tons
2020	9.9 M	+1,200,000 tons
2021	8.9 M	-1,000,000 tons
2022	9.25 M	+ 350,000 tons
2023	9.0 M	- 250,000 tons
2024	8.0 M	-1,000,000 tons



2025 MARKET - THE WORD ON THE STREET!

HEAVY EQUIPMENT SUPPLIER: "WE FEEL GOOD ABOUT 2025 AND WE ARE FORECASTING A MID SINGLE DIGIT GROWTH IN BUSINESS. THE HOUSING MARKET IS UP, INTEREST RATES ARE DOWN AND WE ARE STARTING THE YEAR WITH STRONG SALES."

EMULSION/CHIP SEALS/SLURRY SEALS: ON THE AGENCY SIDE, IT IS TOO EARLY TO TELL, BUT WE ARE OPTIMISTIC THE MARKET IS THE SAME OR BETTER THAN LAST YEAR.

PAVING/UTILITY REPAIR CONTRACTOR: WE ARE EXPECTING 2025 TO BE EQUAL OR SLIGHTLY BETTER THAN 2024.


NORTHERN COLORADO CONTRACTOR: 2025 LOOKSTO BE A STRONGYEAR. WE STARTTHE SEASON WITH A BACKLOG BIGGER THAN IN 2024.

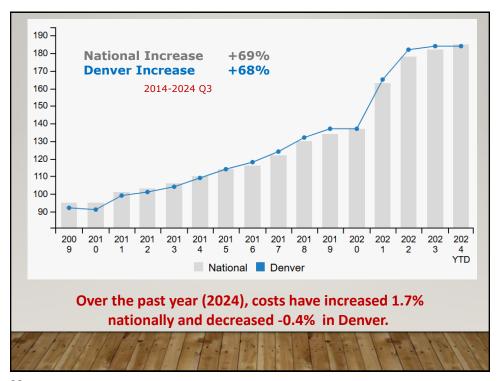
EL PASO COUNTY AREA DEVELOPMENT INSPECTOR: WE HAVE NOT SEEN A SLOW DOWN IN NEW FILINGS. OUR DEPARTMENT CONTINUES TO BE VERY BUSY.

MATERIALS CONSULTING ENGINEER: WE ARE OPTIMISTIC THAT THE ECONOMY IS GOING TO MOVE FORWARD IN 2025. WE ARE HOWEVER CAUTIOUS THAT AGENCY SPENDING WILL BE IMPACTED BY BUDGET CUTS AND BE REDUCED.

Optimistic about the economy but cautious of flat government spending.

21





RESID		DING PERMITS 5–2025	Residential Construction: • 2024 compared to 2023: Multi-family - down 47%					
Year	Single Family	Multifamily	Total Housing Units	Single Family – up 8%				
2015	20,025	11,846	31,871	 Multi-family - % of housing 2023: 50% 				
2016	21,577	17,397	38,974	2024: 33%				
2017	24,338	16,335	40,673	2025: 33% est.				
2018	26,134	16,493	42,627					
2019	24,756	13,877	38,633	• 2025 compared to 2024 (est.):				
2020	26,636	13,833	40,469	Single Family – up 12%* Multi-family – up 10%*				
2021	30,246	26,278	56,524	Increase due to higher				
2022	23,691	24,650	48,341	in-migration and declining				
2023 ^a	19,641	19,763	39,404	interest rates.				
2024 ^b	21,200	10,500	31,700					
2025°	23,700	11,500	35,200	* - 2025 Total Housing Units is				
⁸ Revised. ^b Esti	mated. ^c Forecas	t.		expected to be lower than all years between 2016 - 2023.				
	Census Bureau a ook Committee.	and the Colorado	years between 2010 2023.					
Paving t	Paving tons for multi-family is 1/10 the paving tons for single family.							



The amount of pavement (ie. asphalt tonnage) for multi-family construction is a small fraction (5% - 10%) of the amount used for single-family housing construction.



Housing construction – (Residential) – up 10%.

25

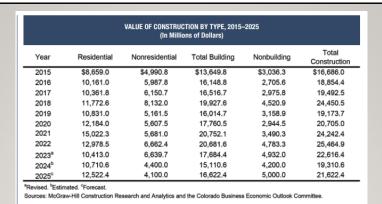




"A driver of growth in nonresidential construction is state and local energy policy."

Nonresidential construction (ie. Commercial) - remodeled offices, medical, schools, churches, retail, etc.) is expected to decline slightly in 2025 to \$4.1 billion, down 7% from 2024's expected total of \$4.4 billion. 2024 – Down 30% from 2023.

Commercial - 2025 7% decline



Construction: 2025 Forecast

- Residential: Up 10%, due to an expected 12% growth in single family.
- · Commercial/Non-residential: Down 7% from 2024.

27

2025 Non-Building, Transportation/Highway Market:

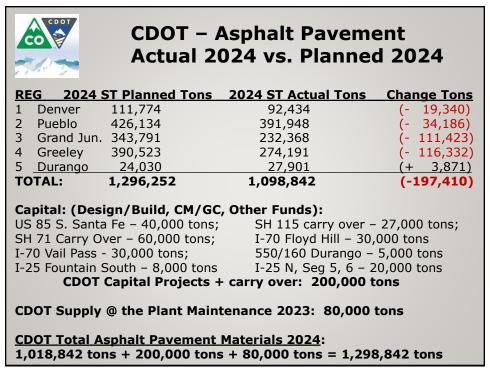
"Spending on transportation will remain steady, although the number and nature of those projects could change. Higher prices, increased allocation to transit and multi-modal, combined with flat budgets, could decrease the overall number of projects awarded and size of paving projects."

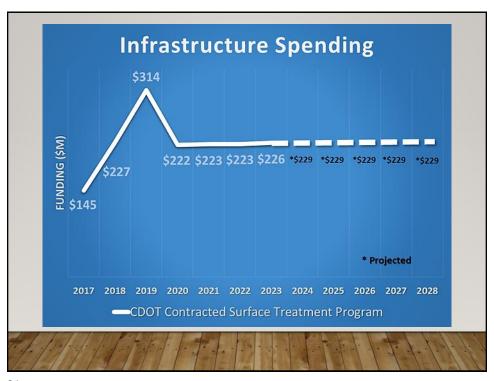
Non-building construction could see an increase in 2025 but not in the transportation (highways/bridges) sector. There are several multi-year mega utility projects that are pending.

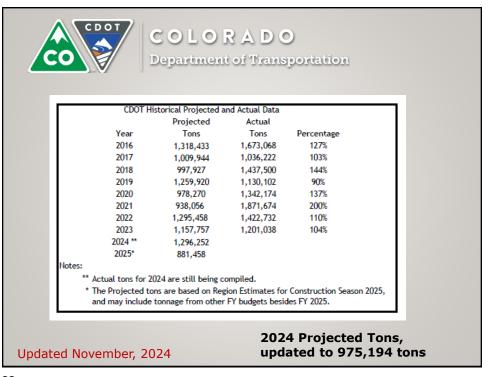


















2025 CDOT Capital Construction + Carry Over Projects:

- R1: US 85 (S. Santa Fe) Corridor Improvements
 - Highlands Ranch Pkwy to County Line Rd. Douglas County
 - Two-year project: 25,000 tons of HMA
- R1: Floyd Hill 30,000 tons
- R2: I-25 Garden of the Gods
 - 30,000 tons, carry over
- · R3: I-70 Vail Pass CM/GC
 - 30,000 tons
- R4: I-25 North Express Lanes D/B
 - 38,000 tons
- · R4: CO 119 Mobility
 - 37,000 tons
- · R4: I-70 Burlington
 - I-70 Carry Over 80,000 tons
 - Change Order (US 24) 56,000 tons



296,000 tons HMA

35



CDOT – Asphalt Pavement 2025 Projected vs. 2024 Actual

RE	G 2024 S	ST Actual Tons	2025 ST Projected Tons	Change Tons
1	Denver	92,434	200,973	(+ 108,539)
2	Pueblo	391,948	375,458	(- 16,490)
3	Grand Jun.	232,368	105,659	(- 126,709)
4	Greeley	274,191	171,145	(- 103,046)
5	Durango	27,901	121,959	(+ 94,058)
TO	TAL:	1,018,842 tons	975,194 tons	(- 43,648)

Capital: (Design/Build, CM/GC)

US 85 S. Santa Fe -40,000 tons; I-70 Floyd Hill -25,000 tons I-25 Garden of the Gods -30,000 tons I-70 Vail Pass -30,000 tons I-70 Burlington - Carry Over 80,000 tons + Change Order 56,000 tons CO 119 Mobility -37,000 tons I-25 N. Seg 5,6 -38,000 tons

CDOT Capital + Other Funded 2023: 296,000 tons CDOT Supply @ the Plant Maintenance 2025 - 75,000 tons

CDOT Total Asphalt Pavement Materials 2025 Projected:

975,194 tons + 296,000 tons + 75,000 tons - 150,000* = 1,196,194 tons

* - assume 150,000 tons deferred, rejected bids, carry over



CDOT Actual 2023: CDOT Actual 2024:

1,461,409 tons

28 Surface Treatment Projects* 1,018,842 tons 8 Other & Carry Over Projects 200,000 tons CDOT Maintenance/Small Quantity projects 80,000 tons 2024 Actual Grand Total: 1,298,842 tons

* - 5 projects deferred (100,000 tons+); 2 bids rejected (100,000 tons+)

CDOT Projected 2025:

37 Surface Treatment Projects 975,194 tons
7 Other & Carry Over Projects 296,000 tons
CDOT Maintenance/Small Quantity Projects 75,000 tons
- assume 150,000 tons deferred/rejected bids -150,000 tons
2025 Projected Grand Total: 1,196,194 tons

This represents an 8% projected decrease in 2025 over 2024.

37



Summary:


2024 Actual CDOT Grand Total: 1.3 M tons 2024 Total Tons in Colorado: 8.0 M tons


1.3/8.00 = 16.2%


CDOT represented 16% of the 2024 asphalt pavement market in Colorado.

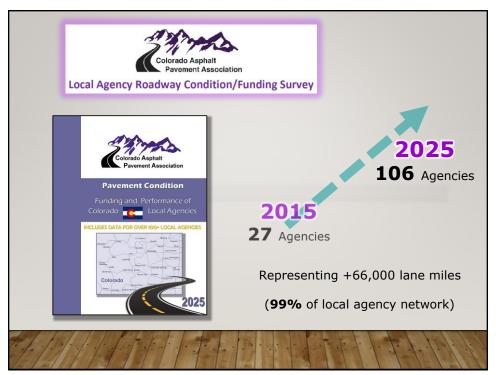
2025 Projected CDOT Grand Total: 1.2 M tons

We are estimating 1.2 M tons of CDOT asphalt materials in in 2025 versus 1.3 M tons in 2024. This represents a 8% decrease in CDOT asphalt paving in 2025 vs. 2024. 1.2 M tons represents 16% of the projected Colorado total of 8.0 M tons.

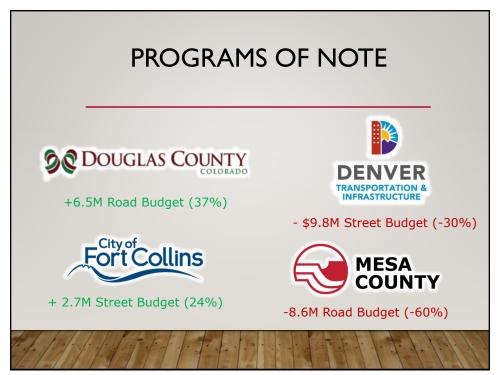






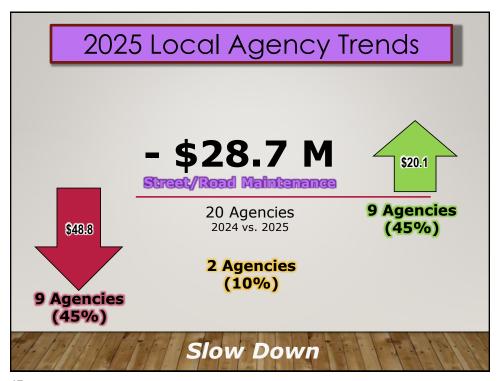


	Paved		Annual Asphalt			
Local Agency	Lane Miles	Year	Progr Mill/Overlay + Preventive +		PCI	Public Works CIP
El Paso County	2368	2024	\$22,000,000	\$9,291	68	\$8,500,000
Englewood	339	2024	\$7,000,000	\$20,649	64	<i>\$0,000,000</i>
Erie	321	2024	\$3,742,900	\$11,660	80	\$5,519,000
Estes Park	114	2025	\$1,530,000	\$13,421	81	40/020/000
Evans	191	2024	\$600,000	\$3,141	68	\$5,800,000
Federal Heights	39	2024	\$1,650,000	\$42,308	75	\$2,929,250
Fort Morgan	104	2020	\$3,200,000	\$30,769	60	\$1,000,000
Fountain	226	2024	\$800,000	\$3,540	31	\$0
Frederick	221	2023	\$1,750,000	\$7,919	79	\$2,445,000
Fruita	129	2022	\$250,000	\$1,938	70	\$4,100,000
Ft. Collins	1994	2025	\$13,700,000	\$6,871	73	
Garfield County	716	2019	\$3,644,270	\$5,090		\$1,128,000
Glenwood Springs	88	2023	\$805,000	\$9,148	35	\$2,900,000
Golden	159	2020	\$1,800,000	\$11,321	84	
Grand County	160	2023	\$1,540,000	\$9,625		
Grand Junction	1068	2025	\$7,890,000	\$7,388	74	\$20,000,000
Greeley	855	2025	\$14,300,000	\$16,725	69	
Greenwood Village	207	2024	\$3,999,350	\$19,321	83	
Gunnison	130	2019	\$200,000	\$1,538	67	\$400,000
Gunnison County	293	2024	\$480,000	\$1,638		\$500,000
Gypsum	92	2023	\$115,000	\$1,250		\$970,386
Hayden	30	2025	\$150,000	\$5,000		\$660,000
Jefferson County	2976	2025	\$18,000,000	\$6,048	69	\$11,000,000
	1	1			1	11





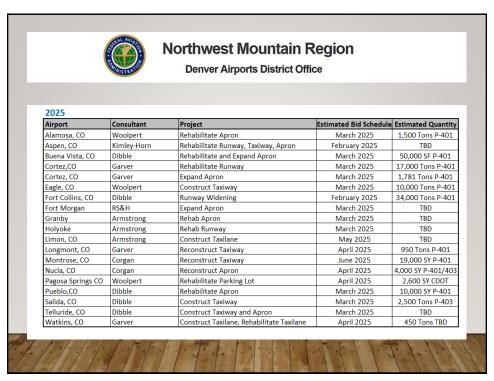


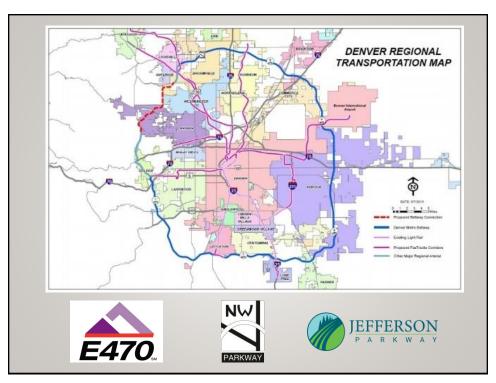


2025 Local Agency Trends 20 Agencies 2024 vs. 2025						
	2024	2025	Δ 2024			
CIP	\$106.1	\$155.2	+46%			
Mill & Overlay	\$131.7	\$134.7	+2%			
Maintenance	\$60.1	\$28.3	-210%			













E-470 Phase IV Widening 104th Ave. to US85

Widening to 3 lanes, 11 miles

\$100 - 150 M, CM/GC

Construction: 2026-2027

100,000 tons of HMA, 50,000 tons of

SMA.

53







FY25 ANTICIPATED CONSTRUCTION PROJECTS

- Repave the Canyon of the Ancients National Monument Parking Lot (\$1M)
- Sand Canyon Parking Lot (\$500,000)

Great American Outdoors Act

- Arapahoe National Forest Road Maintenance (\$1M)
- Roosevelt National Forest Road Maintenance (\$1M)

Information: https://www.fs.usda.gov/managing-land/gaoa



2025 Colorado Asphalt Pavement Materials Usage

PROJECTION

Construction Type	% Market	Change in Market Share
City/County:	38%	estimated 2% decrease
State DOT:	16%	estimated 1% decrease
Commercial:	12%	estimated 2% decrease
Residential:	22%	estimated 3% increase
Other:	12%	estimated 2% increase

(12 M tons - 2008; 7.0 M tons in 2015; 7.5 M tons in 2016; 8.8 M tons in 2018; 8.7 M tons in 2019; 9.9 M tons in 2020; 8.9 M tons in 2021; 9.25 M tons in 2022, 9.0 M tons in 2023, 2024 - 8.0 M tons)

2025 Asphalt Quantity Projection - 7.8 Million tons This represents an estimated 3% decrease in overall market for asphalt materials as compared to 2024.

2026 & Beyond

\$100 Million Project Club

- CDOT Region 4: US 287 North of Ted's Place, \$100 M Northern Water/lawsuits
- 2. CDOT Region 5: US 160 Durango (Elmore's) East, \$100 M
- Grand Junction Airport: New Runway 12/30, \$150 M
 2026 2027
- 4. DEN International Airport: new runway (#7) Asphalt Treated Permeable Base Shoulders



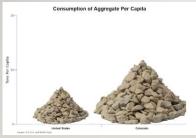
57







AGGREGATE DEMAND IN COLORADO



- * United States Geological Survey
 ** Derived from MSHA manhour and location data.
- NSSGA 53.6 M tons Colorado
- In 2023 Colorado produced 55 million tons of aggregate (sand, gravel, and crushed stone) The production of construction aggregate was slightly lower than the previous year's levels driven by construction shifts that occurred in Colorado. Early months of 2024 were impacted by slowing in the residential sector due to interest rates.
- Forecasts for 2025: flat levels of production
- (Source: CSSGA, December, 2024)



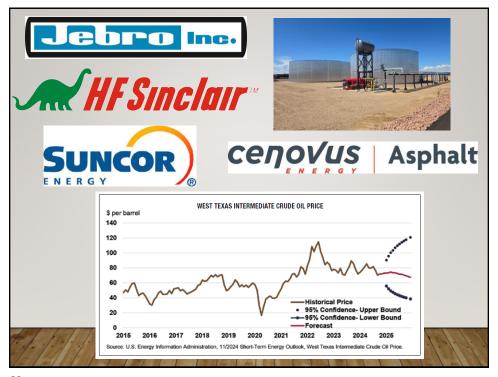
61

ASPHALT BINDER SUPPLY & COST DYNAMICS

- Crude Oil Availability (Pipelines, Transmountain moving forward moving supply to western Canada/US)
- Refinery Capacity (reduced throughput when lower petroleum fuel demand)
- Refinery reconfigurations, acquisitions, closures
- Refinery Startups & Upsets (ie. production problems)
- Demand vs. Supply (ie. asphalt production economics and fuels conversion economics)
- Transportation costs (truck and rail)
- Energy and terminal costs to heat and store asphalt







2025 - LIQUID ASPHALT MARKET (COLORADO)

- Asphalt supply on all typical binder products are available.
- Asphalt binder pricing has remained steady over the last few months.





How Can You Maximize Your Limited Street/Road Improvement Funds? TOP 5 TIPS

Get the Work Out Early!

Utilize Recycled Asphalt Pavement (RAP)

Uniformity and Consistency in Material Requirements SX 50 or 75 gyrations, PG 64-22 or 58-28, 20% RAP.

Maximize Work Hours & Project Schedule

Accurate Engineer's Estimate/Prompt Pay

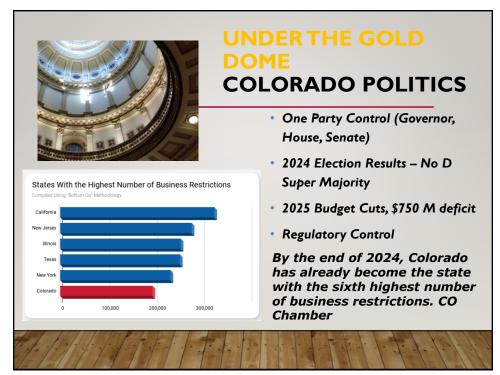





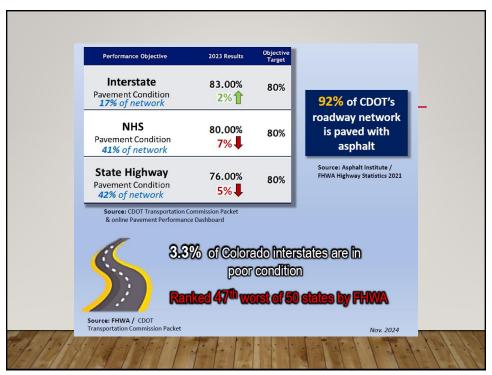
Industry News Regarding National Politics/Policy

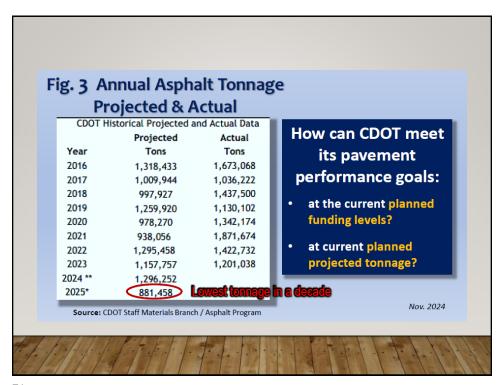
- Regulatory Roll Back (Claw Back)
- Environmental Justice, zoning/permitting Reform
- Potential impacts (Redirection) of EPD program (Federal guidelines, grants, implementation requirements)
- Funding ??? Reallocation

67











CAPA Publications:



2025 CAPA Membership Director



2025 Asphalt Pavements of Colorado Calendar

2025 Events of Note, CAPA & Women of Asphalt - Colorado

- May 12, 2025, 5th Annual Women of Asphalt Colorado Golf Outing
- · May 23, 1st Annual CAPA Clay Shoot
- August 8, 3rd Annual CAPA-Women of Asphalt Summer Meeting & BBQ
- September 12, 33rd Annual CAPA Golf Outing
- November 10 to 13, NCAT Asphalt Technology Course in Denver
- December 12, CAPA Annual New Member Luncheon & Christmas Party

73



Plans for 2025 Rocky Mountain Asphalt Conference & Equipment Show:

- LOCATION: Marriott Hotel DTC
- Focus on Construction Best Practices, Materials Engineering & Testing, Leadership,

Maintenance & Rehab.Grand Kickoff Session

2025 Conference - February 19 & 20 www.rmaces.org

- 20 breakout sessions, 3-session Asphalt Plant Academy on Day I
- 20 Dicarous sessions, 5 session repriate Francisca demy on Day
- CAPA "Best in Colorado" Asphalt Awards Program Feb. 19







Updates from the LabCAT
Certification Program and RMAEC
Education Program

Greg Potts, Instructor
- LabCAT Levels A, B, C, E

 Introduction to Asphalt PC/OA Testing Education



